BDWY Series - Acrylic Way Finding signs

| Contents | | |
|----------|-------------|-------|
| Ref. | Description | Qty. |
| Α | Sign | 1 |
| В | Сар | 2 - 3 |
| С | Barrel | 2 - 3 |
| D | Screws | 2 - 3 |

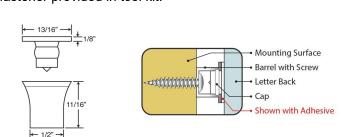
NOTE: This unit can be assembled by 1 person.



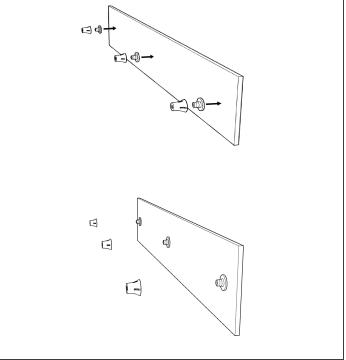
DO NOT lean on signs.

DO NOT use barrels to hold excessive weight

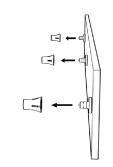
1. Mount barrel to mounting surface using screw and fastener provided in tool kit.



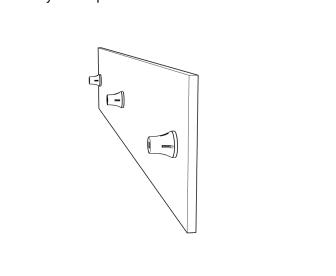
2. Peel protection paper off adhesive and apply to back of sign. Make sure they stick to back. See images below

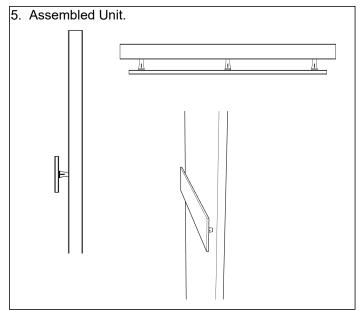


3. Next push back of sign into the barrels with screws to lock the caps on sign into place.



4. Make sure all caps are locked in securely and cap sits flush in barrel





If you have any questions regarding our products, please visit us at www.displays2go.com or contact D2G customer service at 844-221-3388.

